A joint Sub-Committee of Operational Delivery Networks for Specialised Burns



# **NBODNG - Services Action Plan (Guide to Pathways DOS)**

Management of surge and escalation in critical care services, including the response to Covid-19 Pandemic

Adult and Paediatric Burn Care Services in England and Wales

This document is intended as an accompaniment to the Specialised Burns SOP for Surge & Escalation in burns critical care services and the Burns Annex to NHS England Concept of Operations for Mass Casualty Incidents. It is intended to assist specialised burn services in managing capacity and capability during periods of activity pressure caused by:

a surge in normal business (BBA Standards [2018] Reference G.10)

| BURN | S SFRVI | CF DF | CLARED LEVELS | OF FSO | CALATION |
|------|---------|-------|---------------|--------|----------|
|      | JULILUI |       |               | OI LO  |          |

| B-OPEL 1 | The Burn Service is operating at normal levels and can respond through individual organisational surge plans.  • The Burn Service is self-declared B-OPEL 1  |
|----------|--|
| B-OPEL 2 | The Burn Service is operating at above normal levels. It is unable to respond through organisational surge levels and MUTUAL AID is required from other burn services.  The Burn Service is self-declared B-OPEL 2 |

A joint Sub-Committee of Operational Delivery Networks for Specialised Burns



# **NBODNG - Services Action Plan (Guide to Pathways DOS)**

## **NBBB Reports**

## **SOP Normal Business**

As part of the normal business process, the National Burns Bed Bureau provides a twice daily report on service and network bed availability and bed occupancy. The report provides analysis of:

- The bed availability and B-OPEL Status for each burns service, as provided by the service through DOS Pathways.
- Burns Centres and Burn Units are indicated separately (even if the two services are provided from a single site).
- The number of burn centres (and burn units) closed at B-OPEL 2
- The number of burn networks closed at B-OPEL 3 (applies only to burn centres in a network)
- The NHSE Regional and National EPRR position.
- As part of the COVID-19 Sit-Rep, the report provides analysis of burns bed occupancy, for patients with a burn injury and non-burns or Covid-19 patients without a burn.
- The report is circulated to stakeholders via email link, by the NBBB twice each day, normally between 10am and midday and between 3pm and 6pm.



## **NBBB Reports**

## **SOP Normal Business**

As part of the normal business process, the National Burns Bed Bureau provides a twice daily report on service and network bed availability and bed occupancy. The report provides analysis of:

- The bed availability and B-OPEL Status for each burns service, as provided by the service through DOS Pathways.
- Burns Centres and Burn Units are indicated separately (even if the two services are provided from a single site).
- The number of burn centres (and burn units) closed at B-OPEL 2
- The number of burn networks closed at B-OPEL 3 (applies only to burn centres in a network)
- The NHSE Regional and National EPRR position.
- As part of the COVID-19 Sit-Rep, the report provides analysis of burns bed occupancy, for patients with a burn injury and non-burns or Covid-19 patients without a burn.
- The report is circulated to stakeholders via email link, by the NBBB twice each day, normally between 10am and midday and between 3pm and 6pm.

IT IS CRUCIALLY IMPORTANT THAT THE FIGURES ON THE PATHWAYS DOS SYSTEM ARE ACCURATE AND UP TO DATE.

A joint Sub-Committee of Operational Delivery Networks for Specialised Burns



# NBODNG - Services Action Plan (Guide to Pathways DOS)

| NBBB BED CAPACITY STATUS REPORT        |
|--|
| NBBB BED CAPACITY STATUS REPORT PART A |
| NORMAL BUSINESS                        |

| BURN CENTRE CAPACITY  |
|---|
| LSEBN Broomfield (St Andrews) Burn CENTRE ADULTS, Chelmsford                  |
| LSEBN Broomfield (St Andrews) Burn CENTRE CHILDREN, Chelmsford                |
| LSEBN Chelsea and Westminster Burn CENTRE ADULTS, London                      |
| MBODN Birmingham Childrens Hospital Burn CENTRE CHILDREN, Birmingham          |
| MBODN Queen Elizabeth Hospital Burn CENTRE ADULTS, Birmingham                 |
| NBCN NE Royal Victoria Infirmary Burn CENTRE ADULTS, Newcastle Upon Tyne      |
| NBCN NE Royal Victoria Infirmary Burn CENTRE CHILDREN, Newcastle Upon Tyne    |
| NBCN NW Alder Hey Children's Hospital Burn CENTRE CHILDREN, Liverpool         |
| NBCN NW Royal Manchester Children's Hospital Burn CENTRE CHILDREN, Manchester |
| NBCN NW Whiston General Hospital Burn CENTRE ADULTS, Liverpool                |
| NBCN NW Wythenshawe Hospital Burn CENTRE ADULTS, Manchester                   |
| NBCN YH Pinderfields General Hospital Burn CENTRE ADULTS, Wakefield           |
| SWUKODN Bristol Royal Hospital Burns CENTRE CHILDREN, Bristol                 |
| SWUKODN Morriston Hospital Burn CENTRE ADULTS, Swansea Wales                  |
| TOTAL ALL BURN CENTRE CAPACITY  |

| BURN UNIT CAPACITY  |
|---|
| LSEBN Chelsea and Westminster Burn UNIT CHILDREN, London                |
| LSEBN Queen Victoria Hospital Burn UNIT ADULTS, East Grinstead          |
| LSEBN Queen Victoria Hospital Burn UNIT CHILDREN, East Grinstead        |
| LSEBN Stoke Mandeville Hospital Burn UNIT ADULTS, Aylesbury             |
| LSEBN Stoke Mandeville Hospital Burn UNIT CHILDREN, Aylesbury           |
| MBODN NUH City Campus Burn UNIT ADULTS, Nottingham                      |
| MBODN NUH QMC Campus Burn UNIT CHILDREN, Nottingham                     |
| NBCN YH Pinderfields General Hospital Burn UNIT CHILDREN, Wakefield     |
| NBCN YH Sheffield Childrens Hospital Burn UNIT CHILDREN, Sheffield      |
| NBCN YH Sheffield Northern General Hospital Burn UNIT ADULTS, Sheffield |
| SWUKODN Morriston Hospital Burn UNIT CHILDREN, Swansea Wales            |
| SWUKODN Salisbury General Hospital Burn UNIT ADULTS, Salisbury          |
| SWUKODN Salisbury General Hospital Burn UNIT CHILDREN, Salisbury        |
| SWUKODN Southmead Hospital Burn UNIT ADULTS, Bristol                    |
| TOTAL ALL BURN UNIT CAPACITY  |
|   |

| TOTAL    |     |          |
|----------|-----|----------|
| ALL BURN | BED | CAPACITY |

| Adult<br>ICU | Adult<br>HDU | Adult<br>Ward | Children<br>ICU | Children HDU | Children Ward | B-OPEL<br>LEVEL |
|--------------|--------------|---------------|-----------------|--------------|---------------|-----------------|
| 1            | 0            | 3             |                 |              |               | 2               |
|              |              |               | 1               | 0            | 6             | 2               |
| 0            | 2            | 5             |                 |              |               | 2               |
|              |              |               | 1               | 2            | 3             | 1               |
| 2            | 0            | 0             |                 |              |               | 1               |
| 0            | 0            | 0             |                 |              |               | 1               |
|              |              |               | 0               | 2            | 2             | 1               |
|              |              |               | 1               | 4            | 0             | 1               |
|              |              |               | 0               | 1            | 3             | 1               |
| 2            | 0            | 2             |                 |              |               | 1               |
| 1            | 0            | 2             |                 |              |               | 1               |
| 2            | 0            | 0             |                 |              |               | 1               |
|              |              |               | 2               | 2            | 4             | 1               |
| 3            | 1            | 1             |                 |              |               | 1               |
| 11           | 3            | 13            | 5               | 11           | 18            |                 |

| Adult<br>ICU | Adult<br>HDU | Adult<br>Ward | Children<br>ICU | Children HDU | Children Ward | B-OPEL<br>LEVEL |
|--------------|--------------|---------------|-----------------|--------------|---------------|-----------------|
|              |              |               |                 | 2            | 2             | 1               |
| 0            | 0            | 1             |                 |              |               | 1               |
|              |              |               |                 | 0            | 0             | 2               |
| 0            | 2            | 2             |                 |              |               | 1               |
|              |              |               |                 | 0            | 1             | 1               |
| 1            | 1            | 1             |                 | 0            | 0             | 1               |
|              |              |               |                 | 0            | 3             | 1               |
|              |              |               |                 | 1            | 2             | 1               |
|              |              |               |                 | 2            | 1             | 1               |
| 0            | 2            | 2             |                 |              |               | 1               |
|              |              |               |                 | 0            | 3             | 1               |
| 1            | 0            | 0             |                 |              |               | 1               |
|              |              |               |                 | 0            | 2             | 1               |
| 1            | 0            | 1             |                 |              |               | 1               |
| 3            | 5            | 7             |                 | 5            | 14            |                 |

| Adult<br>ICU | Adult<br>HDU | Adult<br>Ward | Children<br>ICU | Children HDU | Children Ward |
|--------------|--------------|---------------|-----------------|--------------|---------------|
| 14           | 8            | 20            | 5               | 16           | 32            |

| Р | age | 10 | † <b>4</b> |  |
|---|-----|----|------------|--|
|   |     |    |            |  |

Data at 12-10-2020 12:36:23 (REFRESH)

| NUMBER OF BURN CENTRES CLOSED B-OPEL 2 |             |
|--|-------------|
| ADULT                                  | PAEDIATRIC  |
| 2                                      | 1           |
| of 8                                   | of <b>6</b> |
| AVAILABLE ICU BEDS                     |             |
| 11                                     | 5           |

| NUMB               | NUMBER OF  |  |  |
|--------------------|------------|--|--|
| BURN               | UNITS      |  |  |
| CLOSED             | B-OPEL 2   |  |  |
| ADULT              | PAEDIATRIC |  |  |
| 0                  | 1          |  |  |
| of 6               | of 8       |  |  |
| AVAILABLE ICU BEDS |            |  |  |
| 3                  | 0          |  |  |
|                    |            |  |  |

| NETWORK | ADULTS   | CHILDREN |
|---------|----------|----------|
| LSEBN   | B-OPEL 3 | B-OPEL 3 |
| MBODN   |          |          |
| NBCN    |          |          |
| SWUK    |          |          |
|         | ADULTS   | CHILDREN |
|         | 1        | 1        |
|         |          |          |

NETWORK <u>CENTRE</u> STATUS B-OPEL 3 (NETWORK CLOSED)

| EP       | RR       |
|----------|----------|
| ADULTS   | CHILDREN |
| Normal   | Normal   |
| Business | Business |
|          |          |
|          |          |
|          |          |
|          |          |

NHS ENGLAND REGIONAL & NATIONAL

File Name:

2020-10-12 AM-DOSBURNS (testFINAL v15).xlsx

NBBB BED CAPACITY STATUS REPORT



# NBODNG - Services Action Plan (Guide to Pathways DOS)

| NBBB BED CAPACITY STATUS REPORT PART D  |
|---|
| CENTRE-LEVEL BURN BED OCCUPANCY   |
| BURNS / COVID-19 - DAILY SITREP   |
|   |
|   |
| SEBN Broomfield (St Andrews) - Burn CENTRE ADULTS, Chelmsford - NATIONAL        |
| SEBN Broomfeld (St. Andrews) Burn CENTRE CHILDREN, Chelmsford                   |
| SEBN Chelses and Westminster - Burn CENTRE ADULTS London                        |
| WBODN Birmingham Childrens Hospital Burn CENTRE CHILDREN, Birmingham - NATIONAL |
| MBODN Queen Elizabeth Hospital Burn CENTRE ADULTS, Birmingham                   |
| NBCN NE Royal Victoria Infirmary Burn CENTRE ADULTS, Newcastle Upon Tyne        |
| NBCN NE Royal Victoria Infirmery Burn CENTRE CHILDREN, Newcastle Upon Tyne      |
| NBCN NW Alder Hey Children's Hospital Burn CENTRE CHILDREN, Liverpool           |
| NBCN NW Royal Manchester Children's Hospital Burn CENTRE CHILDREN, Manchester   |
| NBCN NW Whiston General Hospital Burn CENTRE ADULTS, Liverpool                  |
| NBCN NW Wythenshawe Hospital Burn CENTRE ADULTS, Manchester                     |
| NBCN YH Pinderfields General Hospital Burn CENTRE ADULTS, Wakefield             |
| SWUKOON Bristol Royal Hospital Burns CENTRE CHILDREN, Bristol                   |
| SWUKOON Morriston Hospital Burns CENTRE ADULTS, Swansea                         |
| Adulta  |
| Children  |
| TOTAL ALL AGES  |

|   |  |  |  |   |   |  | Page 2 of 2  |  |
|---|--|--|--|---|---|--|--|--|
| ICU LEVEL 3<br>(Vertilated<br>ICU)<br>BEDS<br>OCCUPIED by<br>NON-BURNS<br>or COVID-19<br>Patients | ICU LEVEL 3<br>(Ventilated ICU)<br>BEDS<br>OCCUPIED by<br>BURNS Patients | Total Number of<br>new burn<br>patients<br>REFUSED<br>(Ventilated ICU)<br>Care | HDU LEVEL 2<br>BEDS<br>OCCUPIED<br>by NON-BURNS<br>or COVID-19<br>Patients | HDU LEVEL 2<br>BEDS<br>OCCUPIED<br>by BURNS<br>Patients | Total Number of<br>new burn<br>patients<br>REFUSED L2<br>(HDU) Care | WARD LEVEL 1<br>BEDS<br>OCCUPIED<br>by NON-BURNS<br>or COVE-19<br>Patients | WARD LEVEL 1<br>BEDS<br>OCCUPIED<br>by BURNS<br>Patients | Total Number of<br>new burn<br>patients<br>REFUSED L1<br>(Ward) Care |
| 0   | 3  | 0  | 0  | 0   | 0   | 0  | 5  | 0  |
| 0   | 0  | 0  | 0  | 1   | 0   | 0  | 2  | 0  |
| 0   | 2  | 0  | 0  | 0   | 0   | 0  | 4  | 0  |
| 0   | 0  | 0  | 0  | 0   | 0   | 0  | 0  | 0  |
| 0   | 0  | 0  | 0  | 1   | 0   | •  | 7  | 0  |
| 0   | 1  | 0  | 0  | 2   | 0   | 0  | 4  | 0  |
| 0   | 0  | 0  | 0  | 0   | 0   | 0  | 0  | 0  |
| 0   | 0  | 0  | 0  | 1   | 0   | 0  | 0  | 0  |
| 0   | 0  | 0  | 0  | 0   | 0   | 0  | 3  | 0  |
| 0   | 0  | 0  | 0  | 4   | 0   | 0  | 6  | 0  |
| 0   | 1  | 0  | 0  | 0   | 0   | 0  | 6  | 0  |
| 0   | 0  | 0  | 0  | 0   | 0   | 0  | 5  | 0  |
| 0   | 0  | 0  | 0  | 0   | 0   | 0  | 1  | 0  |
| 0   | 0  | 0  | 0  | 1   | 0   | 0  | 4  | 0  |
| 0   | 7  | 0  | 0  | 8   | 0   | 6  | 41   | 0  |
| 0   | 0  | 0  | 0  | 2   | 0   | 0  | 6  | 0  |
| 0   | 7  | 0  | 0  | 10  | 0   | 6  | 47   | 0  |

| UNIT-LEVEL BURN BED OCCUPANCY   |        |
|---|--------|
| BURNS / COVID-19 - DAILY SITREP   |        |
|   |        |
|   |        |
|   |        |
| LOCAL CO. L. C. CHILL AND D. C. LINES CO. H. DOCK. L. C. C.             |        |
| LSEBN Chelsea and Westminster Burn UNIT CHILDREN, London                |        |
| LSEBN Queen Victoria Hospital Burn UNIT ADULTS, East Grinsteed          |        |
| LSEBN Queen Victoria Hospital Burn UNIT CHILDREN, East Grinstead        |        |
| LSEBN Stoke Mandeville Hospital Burn UNIT ADULTS, Aylesbury             |        |
| LSEBN Stoke Mandeville Hospital Burn UNIT CHILDREN, Aylesbury           |        |
| MBODN NUH City Campus Burn UNIT ADULTS, Nottingham                      |        |
| MBODN NUH QMC Campus Burn UNIT CHILDREN, Nottingham                     |        |
| NBCN YH Pinderfields General Hospital Burn UNIT CHILDREN, Wakefield     |        |
| NBCN YH Sheffield Childrens Hospital Burn UNIT CHILDREN, Sheffield      |        |
| NBCN YH Sheffield Northern General Hospital Burn UNIT ADULTS, Sheffield |        |
| SWUKOON Morriston Hospital Burns UNIT CHILDREN, Swansea                 |        |
| SWUKOON Salisbury General Hospital Burn UNIT ADULTS, Salisbury          |        |
| SWUKOON Salisbury General Hospital Burn UNIT CHILDREN, Salisbury        |        |
| SWUKOON Southmead Hospital Burn UNIT ADULTS, Bristol                    |        |
|   | Adulta |

| (Ventileted<br>ICU)<br>BEDS<br>OCCUPIED by<br>NON-BURNS<br>or COVID-19<br>Patients | ICU LEVEL 3<br>(Ventilated ICU)<br>BEDS<br>OCCUPIED by<br>BURNS Patients | Total Number of<br>new burn<br>patients<br>REFUSED<br>(Ventilated ICU)<br>Care | HDU LEVEL 2<br>BEDS<br>OCCUPIED<br>by NON-BURNS<br>or COVID-19<br>Patienta | HDU LEVEL 2<br>BEDS<br>OCCUPIED<br>by BURNS<br>Patients | Total Number of<br>new burn<br>patients<br>REFUSED L2<br>(HDU) Care | WARD LEVEL 1<br>BEDS<br>OCCUPIED<br>by NON-BURNS<br>or COVID-19<br>Patients | WARD LEVEL 1<br>BEDS<br>OCCUPIED<br>by BURNS<br>Patients | Total Number of<br>new burn<br>patients<br>REFUSED L1<br>(Ward) Care |
|--|--|--|--|---|---|---|--|--|
| 0  | 0  | 0  | 0  | 0   | 0   | 0   | 2  | 0  |
| 0  | 0  | 0  | 0  | 0   | 0   | 0   | 0  | 0  |
| 0  | 0  | 0  | 0  | 0   | 0   | 0   | 0  | 0  |
| 0  | 0  | 0  | 0  | 1   | 0   | 0   | 0  | 0  |
| 0  | 0  | 0  | 0  | 0   | 0   | 0   | 0  | 0  |
| 0  | 1  | 0  | 0  | 2   | 0   | 0   | 0  | 0  |
| 0  | 0  | 0  | 0  | 0   | 0   | 0   | 1  | 0  |
| 0  | 0  | 0  | 0  | 0   | 0   | 0   | 1  | 0  |
| 0  | 0  | 0  | 0  | 0   | 0   | 0   | 0  | 0  |
| 0  | 0  | 0  | 0  | 0   | 0   | 0   | 2  | 0  |
| 0  | 0  | 0  | 0  | 0   | 0   | 0   | 2  | 0  |
| 0  | 0  | 0  | 0  | 1   | 0   | 0   | 10   | 0  |
| 0  | 0  | 0  | 0  | 0   | 0   | 0   | 0  | 0  |
| 1  | 0  | 0  | 0  | 0   | 0   | 0   | 6  | 0  |
| 1  | 1  | 0  | 0  | 4   | 0   | 0   | 18   | 0  |
| 0  | 0  | 0  | 0  | 0   | 0   | 0   | 6  | 0  |
| 1  | 1  | 0  | 0  | 4   | 0   | 0   | 24   | 0  |

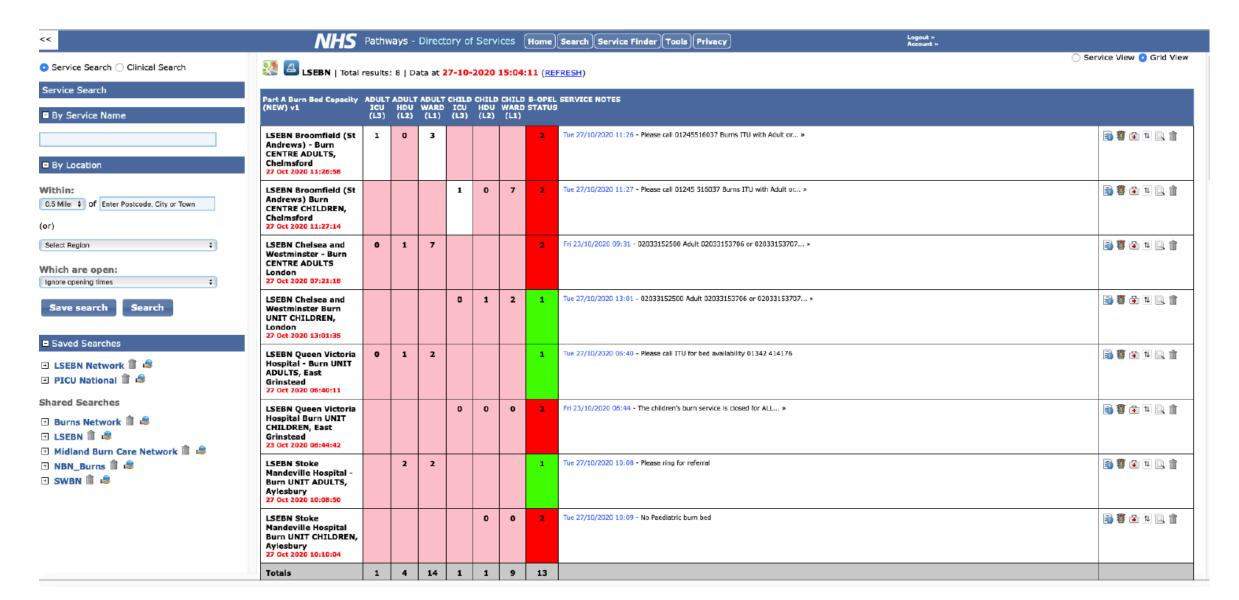
| ALL BED OCCUPANCY CENTRES & UN | IITS |
|--------------------------------|------|
| SITREP TOTAL ALL AD            | ULTS |

SITREP TOTAL ALL CHILDREN

|                          | INTENSIVE CARE |         |                          | HIGH DEPENDEN | ICY CARE |                          | WARD CARE |         |
|--------------------------|----------------|---------|--------------------------|---------------|----------|--------------------------|-----------|---------|
| NON-BURNS or<br>COVID-19 | BURNS          | REFUSED | NON-BURNS or<br>COVID-19 | BURNS         | REFUSED  | NON-BURNS or<br>COVID-19 | BURNS     | REFUSED |
| 1                        | 8              | 0       | 0                        | 12            | 0        | 6                        | 59        | 0       |
| 0                        | 0              | •       | 0                        | 2             | •        | 0                        | 12        | 0       |

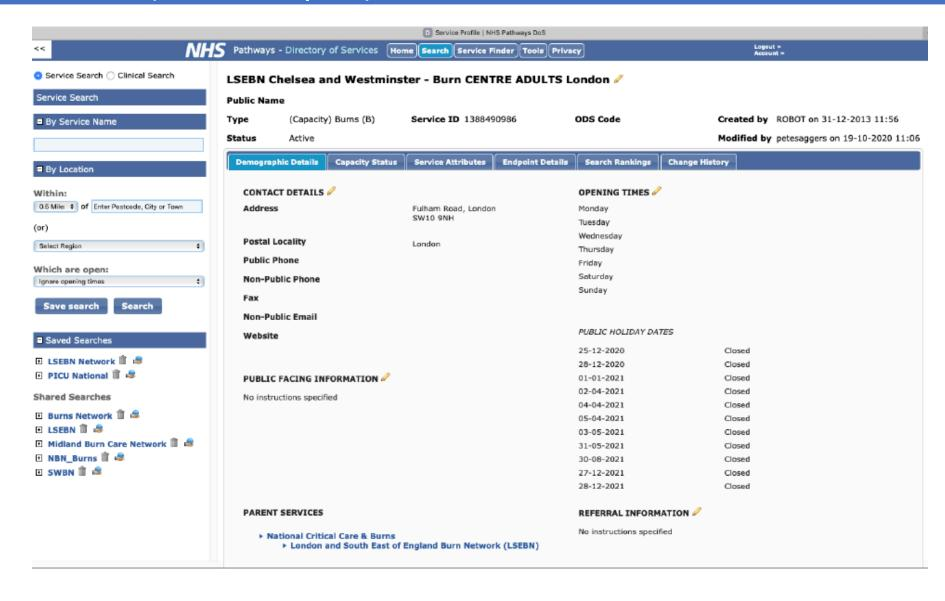
A joint Sub-Committee of Operational Delivery Networks for Specialised Burns





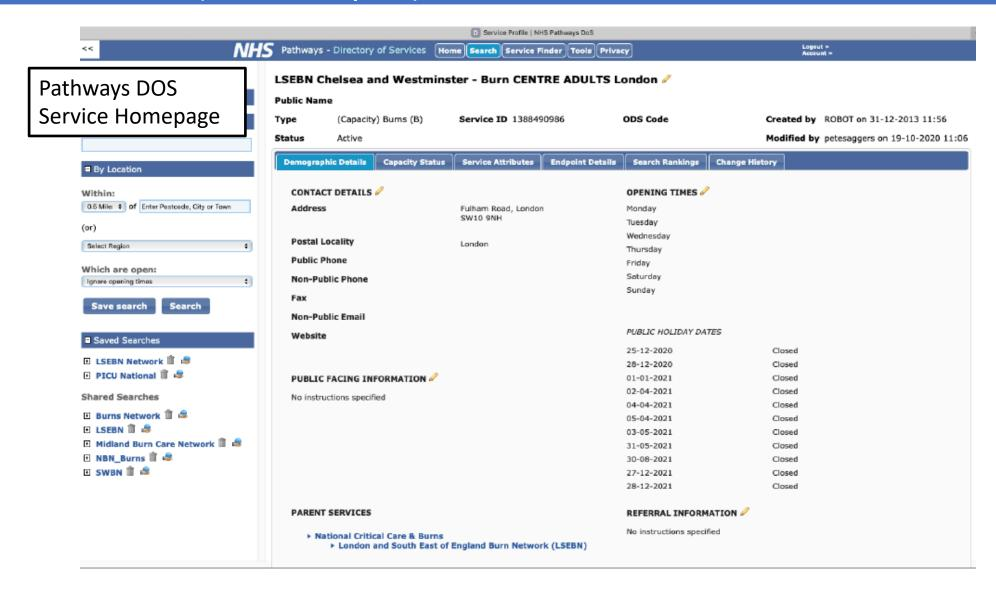
A joint Sub-Committee of Operational Delivery Networks for Specialised Burns





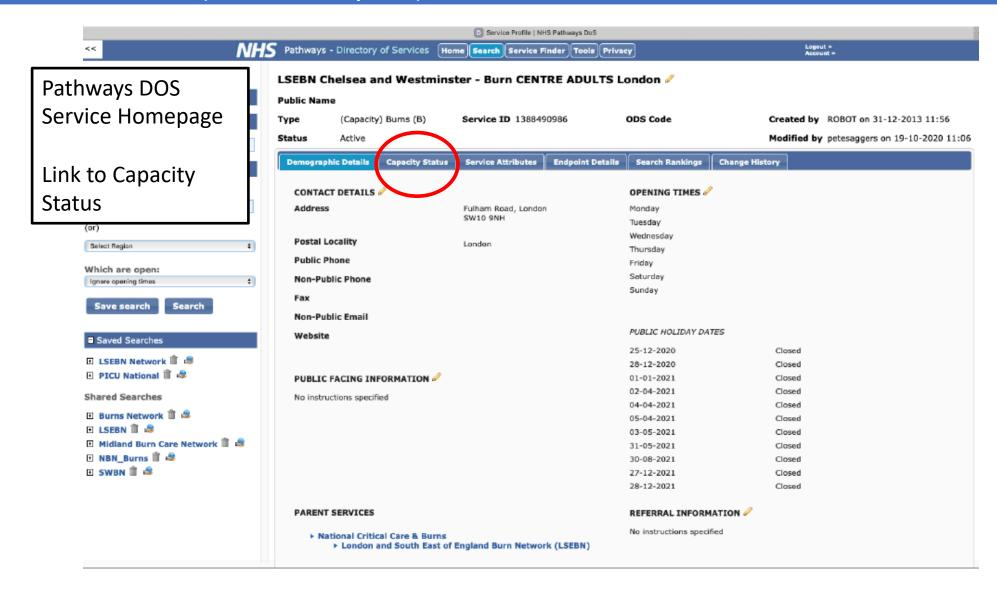
A joint Sub-Committee of Operational Delivery Networks for Specialised Burns





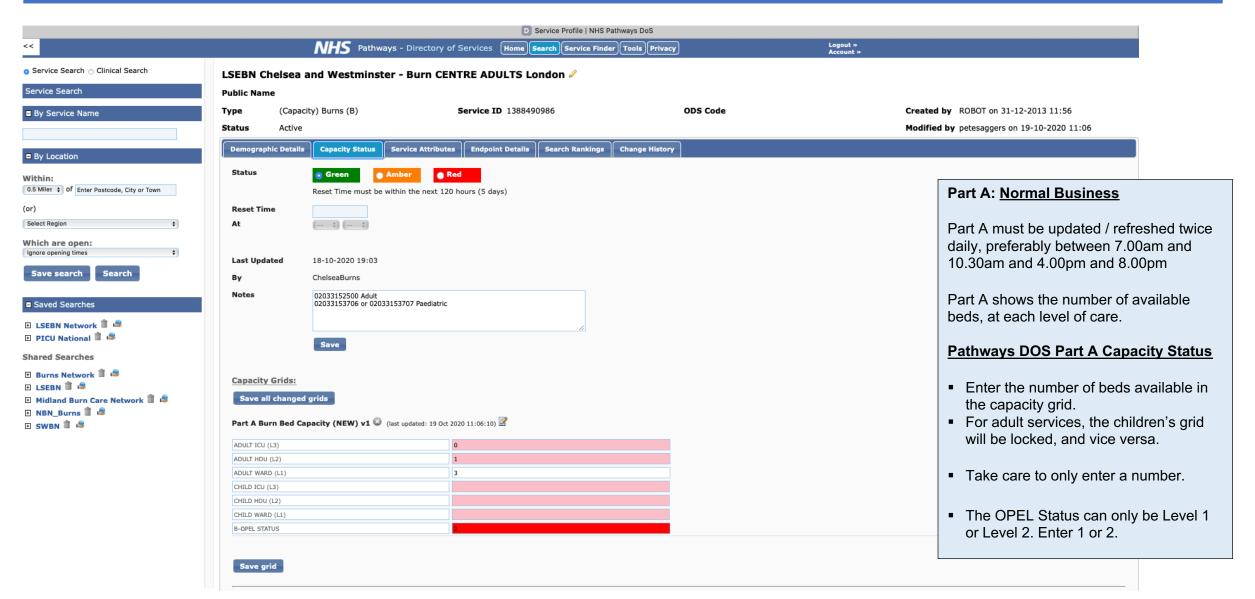
A joint Sub-Committee of Operational Delivery Networks for Specialised Burns





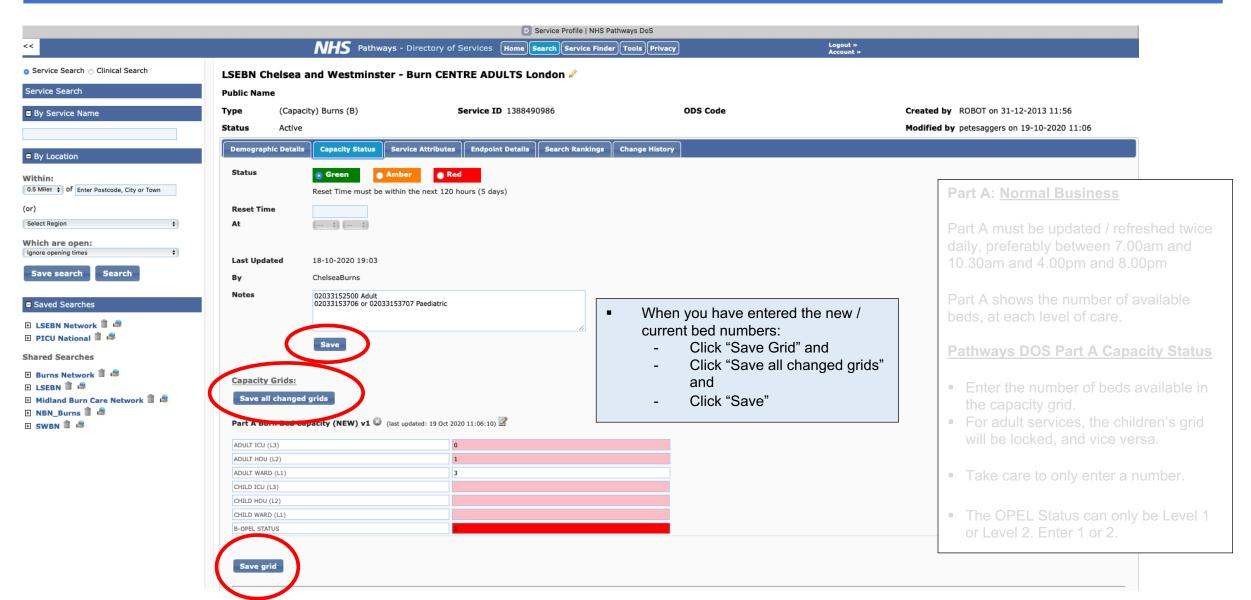
A joint Sub-Committee of Operational Delivery Networks for Specialised Burns





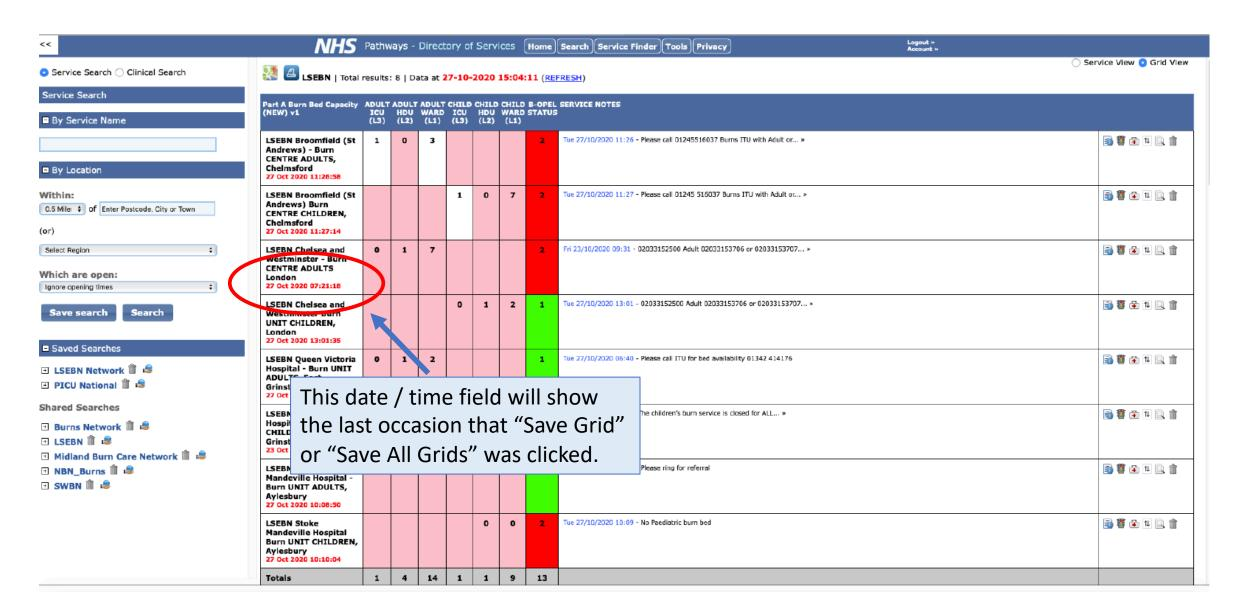
A joint Sub-Committee of Operational Delivery Networks for Specialised Burns





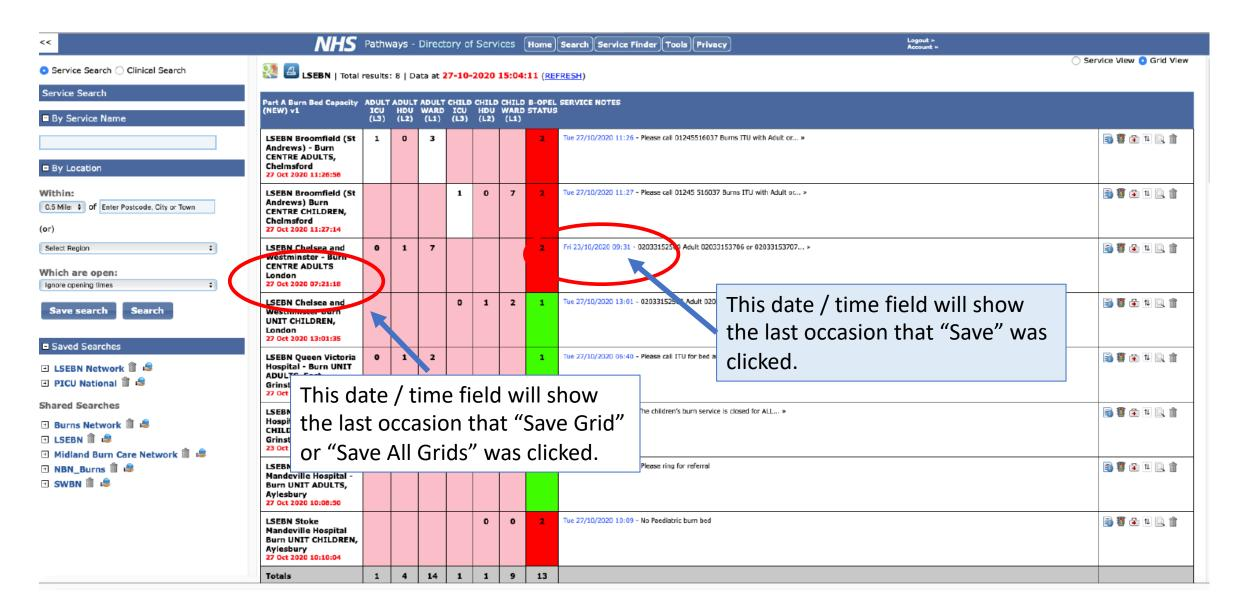
A joint Sub-Committee of Operational Delivery Networks for Specialised Burns





A joint Sub-Committee of Operational Delivery Networks for Specialised Burns





A joint Sub-Committee of Operational Delivery Networks for Specialised Burns



| ADULT HDU (L2)  |  |
|---|--|
| ADULT WARD (L1) 9   |  |
| CHILD ICU (L3)  |  |
| CHILD HDU (L2)  |  |
| CHILD WARD (L1)   |  |
| Save grid   |  |
| Part C Burn Incident Response Team (BIRT) Capability 🚳 (last updated: 17 Oct 2020 19:12:44) 🗹 |  |
|   |  |



Part B and Part C:
Only used in the event
of a declared major
incident or masscasualty incident.

## Part B:

Additional surge capacity to be made available.

#### Part C:

Burns Centres and Units. Capacbility to provide a Burns Incident Response Team (number of team members).

| ADULT ICU (L3)                               | 0   |  |
|--|---|--|
| ADULT HDU (L2)                               | 2   |  |
| ADULT WARD (L1)                              | 9   |  |
| CHILD ICU (L3)                               |   |  |
| CHILD HDU (L2)                               |   |  |
| CHILD WARD (L1)                              |   |  |
| Save grid                                    |   |  |
| Save grid                                    | BIRT) Capability (last updated: 17 Oct 2020 19:12:44) |  |
| Save grid                                    | BIRT) Capability (last updated: 17 Oct 2020 19:12:44) |  |
| Save grid Part C Burn Incident Response Team | BIRT) Capability (last updated: 17 Oct 2020 19:12:44) |  |

A joint Sub-Committee of Operational Delivery Networks for Specialised Burns

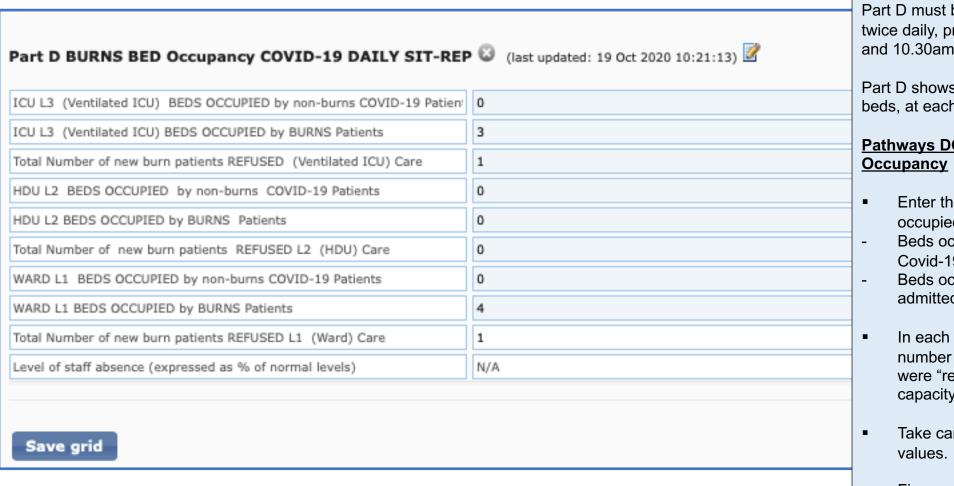


| ICU L3 (Ventilated ICU) BEDS OCCUPIED by non-burns COVID-19 Patient | 0   |
|---|-----|
| ICU L3 (Ventilated ICU) BEDS OCCUPIED by BURNS Patients             | 3   |
| Total Number of new burn patients REFUSED (Ventilated ICU) Care     | 1   |
| HDU L2 BEDS OCCUPIED by non-burns COVID-19 Patients                 | 0   |
| HDU L2 BEDS OCCUPIED by BURNS Patients                              | 0   |
| Total Number of new burn patients REFUSED L2 (HDU) Care             | 0   |
| WARD L1 BEDS OCCUPIED by non-burns COVID-19 Patients                | 0   |
| WARD L1 BEDS OCCUPIED by BURNS Patients                             | 4   |
| Total Number of new burn patients REFUSED L1 (Ward) Care            | 1   |
| Level of staff absence (expressed as % of normal levels)            | N/A |

A joint Sub-Committee of Operational Delivery Networks for Specialised Burns



# **NBODNG - Services Action Plan (Guide to Pathways DOS)**



#### Part D: COVID-19 DAILY SITREP

Part D must be updated / refreshed twice daily, preferably between 7.00am and 10.30am and 4.00pm and 8.00pm

Part D shows the number of occupied beds, at each level of care.

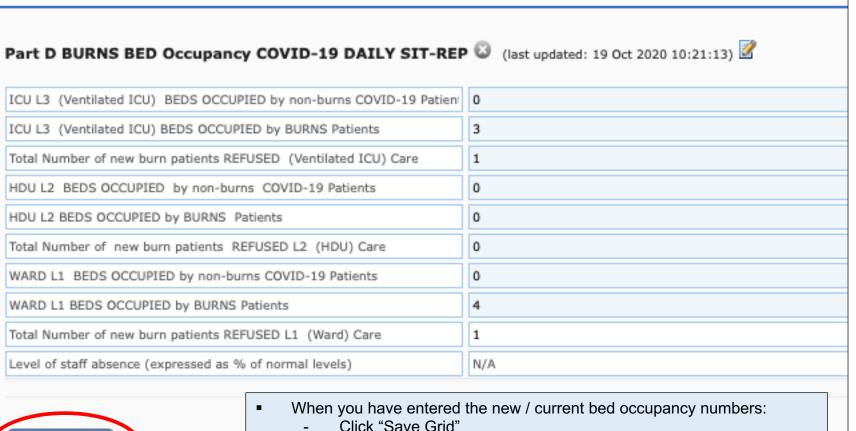
# Pathways DOS Part D BED Occupancy

- Enter the number of beds occupied at each level of care
- Beds occupied by non-burns or Covid-19 patients
- Beds occupied by patients admitted with a burn injury
- In each level of care, enter the number of patients / referrals that were "refused", due to lack of capacity or capability.
- Take care to only enter numerical values.
- Figures for Level of Staff Absence are not required.

Save grid



# **NBODNG - Services Action Plan (Guide to Pathways DOS)**



and then scroll to the top of the page

Click "Save all changed grids" and

Click "Save"

#### Part D: COVID-19 DAILY SITREP

Part D must be updated / refreshed twice daily, preferably between 7.00am and 10.30am and 4.00pm and 8.00pm

Part D shows the number of occupied peds, at each level of care.

# Pathways DOS Part D BED Occupancy

- Enter the number of beds occupied at each level of care
- Beds occupied by non-burns or Covid-19 patients
- Beds occupied by patients admitted with a burn injury
- In each level of care, enter the number of patients / referrals that were "refused", due to lack of capacity or capability.
- Take care to only enter numerical values.
- Figures for Level of Staff
   Absence are not required

A joint Sub-Committee of Operational Delivery Networks for Specialised Burns



# NBODNG - Services Action Plan (Guide to Pathways DOS)

| NBBB BED CAPACITY STATUS REPORT        |
|--|
| NBBB BED CAPACITY STATUS REPORT PART A |
| NORMAL BUSINESS                        |

| BURN CENTRE CAPACITY  |
|---|
| LSEBN Broomfield (St Andrews) Burn CENTRE ADULTS, Chelmsford                  |
| LSEBN Broomfield (St Andrews) Burn CENTRE CHILDREN, Chelmsford                |
| LSEBN Chelsea and Westminster Burn CENTRE ADULTS, London                      |
| MBODN Birmingham Childrens Hospital Burn CENTRE CHILDREN, Birmingham          |
| MBODN Queen Elizabeth Hospital Burn CENTRE ADULTS, Birmingham                 |
| NBCN NE Royal Victoria Infirmary Burn CENTRE ADULTS, Newcastle Upon Tyne      |
| NBCN NE Royal Victoria Infirmary Burn CENTRE CHILDREN, Newcastle Upon Tyne    |
| NBCN NW Alder Hey Children's Hospital Burn CENTRE CHILDREN, Liverpool         |
| NBCN NW Royal Manchester Children's Hospital Burn CENTRE CHILDREN, Manchester |
| NBCN NW Whiston General Hospital Burn CENTRE ADULTS, Liverpool                |
| NBCN NW Wythenshawe Hospital Burn CENTRE ADULTS, Manchester                   |
| NBCN YH Pinderfields General Hospital Burn CENTRE ADULTS, Wakefield           |
| SWUKODN Bristol Royal Hospital Burns CENTRE CHILDREN, Bristol                 |
| SWUKODN Morriston Hospital Burn CENTRE ADULTS, Swansea Wales                  |
| TOTAL ALL BURN CENTRE CAPACITY  |

| BURN UNIT CAPACITY  |
|---|
| LSEBN Chelsea and Westminster Burn UNIT CHILDREN, London                |
| LSEBN Queen Victoria Hospital Burn UNIT ADULTS, East Grinstead          |
| LSEBN Queen Victoria Hospital Burn UNIT CHILDREN, East Grinstead        |
| LSEBN Stoke Mandeville Hospital Burn UNIT ADULTS, Aylesbury             |
| LSEBN Stoke Mandeville Hospital Burn UNIT CHILDREN, Aylesbury           |
| MBODN NUH City Campus Burn UNIT ADULTS, Nottingham                      |
| MBODN NUH QMC Campus Burn UNIT CHILDREN, Nottingham                     |
| NBCN YH Pinderfields General Hospital Burn UNIT CHILDREN, Wakefield     |
| NBCN YH Sheffield Childrens Hospital Burn UNIT CHILDREN, Sheffield      |
| NBCN YH Sheffield Northern General Hospital Burn UNIT ADULTS, Sheffield |
| SWUKODN Morriston Hospital Burn UNIT CHILDREN, Swansea Wales            |
| SWUKODN Salisbury General Hospital Burn UNIT ADULTS, Salisbury          |
| SWUKODN Salisbury General Hospital Burn UNIT CHILDREN, Salisbury        |
| SWUKODN Southmead Hospital Burn UNIT ADULTS, Bristol                    |
| TOTAL ALL BURN UNIT CAPACITY  |
|   |

| TOTAL    |     |          |
|----------|-----|----------|
| ALL BURN | BED | CAPACITY |

| Adult<br>ICU | Adult<br>HDU | Adult<br>Ward | Children<br>ICU | Children HDU | Children Ward | B-OPEL<br>LEVEL |
|--------------|--------------|---------------|-----------------|--------------|---------------|-----------------|
| 1            | 0            | 3             |                 |              |               | 2               |
|              |              |               | 1               | 0            | 6             | 2               |
| 0            | 2            | 5             |                 |              |               | 2               |
|              |              |               | 1               | 2            | 3             | 1               |
| 2            | 0            | 0             |                 |              |               | 1               |
| 0            | 0            | 0             |                 |              |               | 1               |
|              |              |               | 0               | 2            | 2             | 1               |
|              |              |               | 1               | 4            | 0             | 1               |
|              |              |               | 0               | 1            | 3             | 1               |
| 2            | 0            | 2             |                 |              |               | 1               |
| 1            | 0            | 2             |                 |              |               | 1               |
| 2            | 0            | 0             |                 |              |               | 1               |
|              |              |               | 2               | 2            | 4             | 1               |
| 3            | 1            | 1             |                 |              |               | 1               |
| 11           | 3            | 13            | 5               | 11           | 18            |                 |

| Adult<br>ICU | Adult<br>HDU | Adult<br>Ward | Children<br>ICU | Children HDU | Children Ward | B-OPEL<br>LEVEL |
|--------------|--------------|---------------|-----------------|--------------|---------------|-----------------|
|              |              |               |                 | 2            | 2             | 1               |
| 0            | 0            | 1             |                 |              |               | 1               |
|              |              |               |                 | 0            | 0             | 2               |
| 0            | 2            | 2             |                 |              |               | 1               |
|              |              |               |                 | 0            | 1             | 1               |
| 1            | 1            | 1             |                 | 0            | 0             | 1               |
|              |              |               |                 | 0            | 3             | 1               |
|              |              |               |                 | 1            | 2             | 1               |
|              |              |               |                 | 2            | 1             | 1               |
| 0            | 2            | 2             |                 |              |               | 1               |
|              |              |               |                 | 0            | 3             | 1               |
| 1            | 0            | 0             |                 |              |               | 1               |
|              |              |               |                 | 0            | 2             | 1               |
| 1            | 0            | 1             |                 |              |               | 1               |
| 3            | 5            | 7             |                 | 5            | 14            |                 |

| Adult<br>ICU | Adult<br>HDU | Adult<br>Ward | Children<br>ICU | Children HDU | Children Ward |
|--------------|--------------|---------------|-----------------|--------------|---------------|
| 14           | 8            | 20            | 5               | 16           | 32            |

| Р | age | 10 | † <b>4</b> |  |
|---|-----|----|------------|--|
|   |     |    |            |  |

Data at 12-10-2020 12:36:23 (REFRESH)

| BURN CI   | ER OF<br>ENTRES<br>B-OPEL 2 |  |  |
|-----------|-----------------------------|--|--|
| ADULT     | PAEDIATRIC                  |  |  |
| 2         | 1                           |  |  |
| of 8 of 6 |                             |  |  |
| AVAILABLE | E ICU BEDS                  |  |  |
| 11        | 5                           |  |  |

| NUMB               | ER OF      |  |  |
|--------------------|------------|--|--|
| BURN               | UNITS      |  |  |
| CLOSED             | B-OPEL 2   |  |  |
| ADULT              | PAEDIATRIC |  |  |
| 0                  | 1          |  |  |
| of 6               | of 8       |  |  |
| AVAILABLE ICU BEDS |            |  |  |
| 3 0                |            |  |  |
|                    |            |  |  |

| NETWORK | ADULTS   | CHILDREN |
|---------|----------|----------|
| LSEBN   | B-OPEL 3 | B-OPEL 3 |
| MBODN   |          |          |
| NBCN    |          |          |
| SWUK    |          |          |
|         | ADULTS   | CHILDREN |
|         | 1        | 1        |
|         |          |          |

NETWORK <u>CENTRE</u> STATUS B-OPEL 3 (NETWORK CLOSED)

| EP       | RR       |
|----------|----------|
| ADULTS   | CHILDREN |
| Normal   | Normal   |
| Business | Business |
|          |          |
|          |          |
|          |          |
|          |          |

NHS ENGLAND REGIONAL & NATIONAL

File Name:

2020-10-12 AM-DOSBURNS (testFINAL v15).xlsx

NBBB BED CAPACITY STATUS REPORT



# NBODNG - Services Action Plan (Guide to Pathways DOS)

| NBBB BED CAPACITY STATUS REPORT PART D  |
|---|
| CENTRE-LEVEL BURN BED OCCUPANCY   |
| BURNS / COVID-19 - DAILY SITREP   |
|   |
|   |
| SEBN Broomfield (St Andrews) - Burn CENTRE ADULTS, Chelmsford - NATIONAL        |
| SEBN Broomfeld (St. Andrews) Burn CENTRE CHILDREN, Chelmsford                   |
| SEBN Chelses and Westminster - Burn CENTRE ADULTS London                        |
| WBODN Birmingham Childrens Hospital Burn CENTRE CHILDREN, Birmingham - NATIONAL |
| MBODN Queen Elizabeth Hospital Burn CENTRE ADULTS, Birmingham                   |
| NBCN NE Royal Victoria Infirmary Burn CENTRE ADULTS, Newcastle Upon Tyne        |
| NBCN NE Royal Victoria Infirmery Burn CENTRE CHILDREN, Newcastle Upon Tyne      |
| NBCN NW Alder Hey Children's Hospital Burn CENTRE CHILDREN, Liverpool           |
| NBCN NW Royal Manchester Children's Hospital Burn CENTRE CHILDREN, Manchester   |
| NBCN NW Whiston General Hospital Burn CENTRE ADULTS, Liverpool                  |
| NBCN NW Wythenshawe Hospital Burn CENTRE ADULTS, Manchester                     |
| NBCN YH Pinderfields General Hospital Burn CENTRE ADULTS, Wakefield             |
| SWUKOON Bristol Royal Hospital Burns CENTRE CHILDREN, Bristol                   |
| SWUKOON Morriston Hospital Burns CENTRE ADULTS, Swansea                         |
| Adulta  |
| Children  |
| TOTAL ALL AGES  |

|   |  |  |  |   |   |  | Page 2 of 2                                  |  |  |
|---|--|--|--|---|---|--|--|--|--|
| ICU LEVEL 3<br>(Vertilated<br>ICU)<br>BEDS<br>OCCUPIED by<br>NON-BURNS<br>or COVID-19<br>Patients | ICU LEVEL 3<br>(Ventilated ICU)<br>BEDS<br>OCCUPIED by<br>BURNS Patients | Total Number of<br>new burn<br>patients<br>REFUSED<br>(Ventilated ICU)<br>Care | HDU LEVEL 2<br>BEDS<br>OCCUPIED<br>by NON-BURNS<br>or COVID-19<br>Patients | HDU LEVEL 2<br>BEDS<br>OCCUPIED<br>by BURNS<br>Patients | Total Number of<br>new burn<br>patients<br>REFUSED L2<br>(HDU) Care | WARD LEVEL 1<br>BEDS<br>OCCUPIED<br>by NON-BURNS<br>or COVE-19<br>Patients | WARD LEVEL 1 BEDS OCCUPIED by BURNS Patients | Total Number of<br>new burn<br>patients<br>REFUSED L1<br>(Ward) Care |  |
| 0   | 3  | 0  | 0  | 0   | 0   | 0  | 5  | 0  |  |
| 0   | 0  | 0  | 0  | 1   | 0   | 0  | 2  | 0  |  |
| 0   | 2  | 0  | 0  | 0   | 0   | 0  | 4  | 0  |  |
| 0   | 0  | 0  | 0  | 0   | 0   | 0  | 0  | 0  |  |
| 0   | 0  | 0  | 0  | 1   | 0   | •  | 7  | 0  |  |
| 0   | 1  | 0  | 0  | 2   | 0   | 0  | 4  | 0  |  |
| 0   | 0  | 0  | 0  | 0   | 0   | 0  | 0  | 0  |  |
| 0   | 0  | 0  | 0  | 1   | 0   | 0  | 0  | 0  |  |
| 0   | 0  | 0  | 0  | 0   | 0   | 0  | 3  | 0  |  |
| 0   | 0  | 0  | 0  | 4   | 0   | 0  | 6  | 0  |  |
| 0   | 1  | 0  | 0  | 0   | 0   | 0  | 6  | 0  |  |
| 0   | 0  | 0  | 0  | 0   | 0   | 0  | 5  | 0  |  |
| 0   | 0  | 0  | 0  | 0   | 0   | 0  | 1  | 0  |  |
| 0   | 0  | 0  | 0  | 1   | 0   | 0  | 4  | 0  |  |
| 0   | 7  | 0  | 0  | 8   | 0   | 6  | 41   | 0  |  |
| 0   | 0  | 0  | 0  | 2   | 0   | 0  | 6  | 0  |  |
| 0   | 7  | 0  | 0  | 10  | 0   | 6  | 47   | 0  |  |

| UNIT-LEVEL BURN BED OCCUPANCY   |        |
|---|--------|
| BURNS / COVID-19 - DAILY SITREP   |        |
|   |        |
|   |        |
|   |        |
| LOCAL CO. L. C. CHILL AND D. C. LINES CO. H. DOCK. L. C. C.             |        |
| LSEBN Chelsea and Westminster Burn UNIT CHILDREN, London                |        |
| LSEBN Queen Victoria Hospital Burn UNIT ADULTS, East Grinsteed          |        |
| LSEBN Queen Victoria Hospital Burn UNIT CHILDREN, East Grinstead        |        |
| LSEBN Stoke Mandeville Hospital Burn UNIT ADULTS, Aylesbury             |        |
| LSEBN Stoke Mandeville Hospital Burn UNIT CHILDREN, Aylesbury           |        |
| MBODN NUH City Campus Burn UNIT ADULTS, Notingham                       |        |
| MBODN NUH QMC Campus Burn UNIT CHILDREN, Nottingham                     |        |
| NBCN YH Pinderfields General Hospital Burn UNIT CHILDREN, Wakefield     |        |
| NBCN YH Sheffield Childrens Hospital Burn UNIT CHILDREN, Sheffield      |        |
| NBCN YH Sheffield Northern General Hospital Burn UNIT ADULTS, Sheffield |        |
| SWUKCON Morriston Hospital Burns UNIT CHILDREN, Swansea                 |        |
| SWUKCON Salisbury General Hospital Burn UNIT ADULTS, Salisbury          |        |
| SWUKOON Salisbury General Hospital Burn UNIT CHILDREN, Salisbury        |        |
| SWUKOON Southmead Hospital Burn UNIT ADULTS, Bristol                    |        |
|   | Adulta |

| (Ventileted<br>ICU)<br>BEDS<br>OCCUPIED by<br>NON-BURNS<br>or COVID-19<br>Patients | ICU LEVEL 3<br>(Ventilated ICU)<br>BEDS<br>OCCUPIED by<br>BURNS Patients | Total Number of<br>new burn<br>patients<br>REFUSED<br>(Ventilated ICU)<br>Care | HDU LEVEL 2<br>BEDS<br>OCCUPIED<br>by NON-BURNS<br>or COVID-19<br>Patienta | HDU LEVEL 2<br>BEDS<br>OCCUPIED<br>by BURNS<br>Patients | Total Number of<br>new burn<br>patients<br>REFUSED L2<br>(HDU) Care | WARD LEVEL 1<br>BEDS<br>OCCUPIED<br>by NON-BURNS<br>or COVID-19<br>Patients | WARD LEVEL 1<br>BEDS<br>OCCUPIED<br>by BURNS<br>Patients | Total Number of<br>new burn<br>patients<br>REFUSED L1<br>(Ward) Care |
|--|--|--|--|---|---|---|--|--|
| 0  | 0  | 0  | 0  | 0   | 0   | 0   | 2  | 0  |
| 0  | 0  | 0  | 0  | 0   | 0   | 0   | 0  | 0  |
| 0  | 0  | 0  | 0  | 0   | 0   | 0   | 0  | 0  |
| 0  | 0  | 0  | 0  | 1   | 0   | 0   | 0  | 0  |
| 0  | 0  | 0  | 0  | 0   | 0   | 0   | 0  | 0  |
| 0  | 1  | 0  | 0  | 2   | 0   | 0   | 0  | 0  |
| 0  | 0  | 0  | 0  | 0   | 0   | 0   | 1  | 0  |
| 0  | 0  | 0  | 0  | 0   | 0   | 0   | 1  | 0  |
| 0  | 0  | 0  | 0  | 0   | 0   | 0   | 0  | 0  |
| 0  | 0  | 0  | 0  | 0   | 0   | 0   | 2  | 0  |
| 0  | 0  | 0  | 0  | 0   | 0   | 0   | 2  | 0  |
| 0  | 0  | 0  | 0  | 1   | 0   | 0   | 10   | 0  |
| 0  | 0  | 0  | 0  | 0   | 0   | 0   | 0  | 0  |
| 1  | 0  | 0  | 0  | 0   | 0   | 0   | 6  | 0  |
| 1  | 1  | 0  | 0  | 4   | 0   | 0   | 18   | 0  |
| 0  | 0  | 0  | 0  | 0   | 0   | 0   | 6  | 0  |
| 1  | 1  | 0  | 0  | 4   | 0   | 0   | 24   | 0  |

| ALL BED OCCUPANCY CENTRES & UN | IITS |
|--------------------------------|------|
| SITREP TOTAL ALL AD            | ULTS |

SITREP TOTAL ALL CHILDREN

| INTENSIVE CARE           |       |         |                          | HIGH DEPENDENCY CARE |         |                          | WARD CARE |         |  |
|--------------------------|-------|---------|--------------------------|----------------------|---------|--------------------------|-----------|---------|--|
| NON-BURNS or<br>COVID-19 | BURNS | REFUSED | NON-BURNS or<br>COVID-19 | BURNS                | REFUSED | NON-BURNS or<br>COVID-19 | BURNS     | REFUSED |  |
| 1                        | 8     | 0       | 0                        | 12                   | 0       | 6                        | 59        | 0       |  |
| 0                        | 0     | •       | 0                        | 2                    | •       | 0                        | 12        | 0       |  |



